Contents lists available at ScienceDirect



Environmental Challenges



journal homepage: www.elsevier.com/locate/envc

A proposed framework for economic valuation and assessment of damages cost to national wetlands ecosystem services using the benefit-transfer approach



Jalil Badamfirooz^{a,*}, Roya Mousazadeh^a, Hamid Sarkheil^b

^a Research group of Environmental Economics, Research Center for Environment and Sustainable Development, (RCESD), Department of Environment, Tehran, I.R. Iran ^b Department of Applied Geology, Faculty of Earth Sciences, Kharazmi University, Tehran, I.R. Iran

ARTICLE INFO

Keywords: Proposed framework Economic valuation Damages cost Ecosystem services Benefit transfer approach Wetlands

ABSTRACT

Wetland valuation is a policy tool available to environmental planners and policy-makers to justify the general costs of wetland preservation activities. Because there is no integrated procedure for valuing goods and services in the country, this article is the first attempt in Iran to provide a comprehensive yet simple and practical framework on how to value ecosystem goods and services. Estimating the cost of damage to ecosystem services can be effective in preventing further damage to wetland ecosystems. The study aims to propose a framework for estimating the environmental costs of development activities and estimating the damage to the values of the wetland ecosystem services of development activities. The benefit transfer method was used to estimate the values of ecosystem services of each land use/land cover (LULC) class and damage costs to ecosystem goods and services provided by wetlands. Using the Ecosystem Services Valuation Database (ESVD), the coefficients of the average values of ecosystem services for the country over a period of one year were estimated using the equation for adjusting the overall price levels. The mean values of ecosystem services per hectare of coastal and inland wetlands were updated based on the price levels in 2021. Then the corresponding values were adjusted for Iran. The sum of the "means" of the adjusted ecosystems are estimated to be 67,665 USD and 42,171 USD, respectively.

1. Introduction

It is essential to determine the economic value of wetlands when developing sustainable wetland development plans and market-based ecological protection strategies (Thapa et al., 2020). Wetlands provide a broad and diverse range of ecosystem services both for local and global communities. Local communities are interested in investing in the protection and restoration of the future consumptive values of wetlands (Baral et al., 2016). Wetlands provide ecosystem services and therefore have significant economic values. Ecosystem services (ES) are natural processes and functions essential for human well-being and livelihood (Mueller et al., 2016; Sannigrahi et al., 2021; Wondie, 2018; Li et al., 2020). Humans benefit from ecosystems, and the destruction of these natural resources, directly and indirectly, affects their wellbeing (Assessment 2005). Ignoring the value of wetland ecosystem services can lead to reduced protection of aquatic ecosystems followed by a decreased supply of ecosystem goods and services offered from wetlands that people benefit from directly or indirectly (Barbier, 2013;

Sarkheil et al., 2021). Applying economic valuation methods in real policy making is still a rare phenomenon. Analyzing the valuation studies shows in which sectors the influence of economic valuation on decisionmaking needs to be strengthened in the future and what role it will play in better management of resources (Merriman and Murata, 2016). Population growth, human activities, and the execution of inappropriate development projects resulted in damages to the valuable wetland ecosystems. The consequences of such damages will lead to irreversible changes in the long term. These changes will reduce the value of ecosystem services. These vital wetland ecosystems can be preserved and restored by introducing an appropriate economic valuation method and optimal protection strategies for them (Salehipour et al., 2015). Valuation of the ecosystem services provided by wetlands is important for decision-makers and policy-makers (Zhou et al., 2020; Pasupalati et al., 2017). In addition to facilitating the decision-making process easier, valuation also provides the basic information for wetland management and its proper use (Paudal, 2009).

* Corresponding author.

https://doi.org/10.1016/j.envc.2021.100303

Received 9 July 2021; Received in revised form 25 September 2021; Accepted 25 September 2021

2667-0100/© 2021 The Authors. Published by Elsevier B.V. This is an open access article under the CC BY license (http://creativecommons.org/licenses/by/4.0/)

E-mail addresses: jalil.badamfirooz@gmail.com (J. Badamfirooz), roya.mousazadeh@gmail.com (R. Mousazadeh), sarkheil@khu.ac.ir (H. Sarkheil).

1.1. Theoretical foundations

1.1.1. Identification and classification of wetland ecosystem goods and services based on the millennium ecosystem assessment classification

A checklist of ecosystem services defined in the Millennium Ecosystem Assessment approach is divided into the following four categories: provisioning, regulating, cultural, and supporting services.

Provisioning services: Providing raw materials extracted or collected from the wetlands.

Regulating services: Maintaining the desirable environmental conditions for human communities.

Cultural services: Strengthening the human communities

Supporting services: Preserving the integrity, functioning, and resilience of the ecosystem as well as providing what is necessary for the production of all the ecosystem services (RRC-EA 2020).

Based on the Millennium Ecosystem Assessment, ecosystem goods and services are classified into the following four main categories:

- Life support services: These are necessary for the other services and include soil formation, primary production, nutrient cycling, water cycle, and habitat provision.
- Regulating services: These services are provided by regulating ecosystem processes such as gas regulation, regulation of local and global climate, water regulation, erosion control, disturbance regulation, and flood control, biological control (including regulation of pests), and waste treatment and water purification.
- Provisioning services: These include the products obtained from the ecosystem, including food, water, timber, fiber, agricultural products, and genetic resources.
- Cultural and esthetic services: These are non-material services that people receive from nature and ecosystems and include cultural heritage, spiritual, scientific, research, educational and recreational benefits (Zarandian, 2015).

One of Iran's most important and key environmental issues is the degradation of the wetland ecosystem caused by a wide range of human activities and interventions along with natural factors both within and outside the wetlands. A list of key ecosystem services related to each natural ecosystem should be counted, assessed, and valued separately to assess the damage cost to ecosystem services and the economic valuation of ecosystem services. The purpose of this classification is to provide a framework for evaluating the impacts on ecosystem services. In this way, for each ecosystem, several services are considered a basis for valuation, and other services can be included. Most ecosystem services are common in inland and coastal wetlands, but some services, such as coastal protection against storms and tidal waves, are specific to coastal wetlands. Table 1 demonstrates ecosystem services for inland and coastal wetlands. In the column on the examples of different types of ecosystem services, the services that are specific to coastal wetlands are written and specified.

1.1.2. Wetland ecosystem economic valuation methods

Four approaches are commonly used for ecosystem valuation, which may use different methods. These four approaches include: Marketbased approach (which includes market pricing and production function methods), revealed preference approach (which includes avoided cost, replacement cost, travel cost, and hedonic pricing methods), stated preference approach (which includes contingent choice and conjoint analysis) and benefit transfer approach (Stelk and Christie, 2014). The following describes each of the methods:

Market-Based approach

Market-based techniques include the market price and the productivity methods (Stelk and Christie, 2014)

Market Price Method

This is frequently used for ecosystem goods that are traded in commercial markets (Mehvar et al., 2018). The main objective is to measure the sum of economic surplus (producer and consumer) obtained based on changes in a final good or service (Stelk and Christie, 2014).

Productivity Method

The productivity method can be utilized to estimate the economic value of the ecosystem benefits used in the production chain (the inputs) for commercially sold goods (the outputs). When natural resources are a production component, any changes in their quality or quantity will change the production costs. This can affect the price and quantity of the final product (Stelk and Christie, 2014).

Revealed Preference approaches

These techniques include replacement/substitute cost, avoided cost, hedonic pricing, and travel cost methods (Stelk and Christie, 2014).

Avoided Cost and Substitution / Replacement Cost Methods

Replacement cost: This is determined by how much people are willing to pay to avoid losses/damages. The cost of replacing and/or Substitutioning services, or the cost of paying for replacement services, performs the same functions and provides the same benefits (Mehvar et al., 2018).

Travel Cost Method

The travel cost method estimates the value of an ecosystem that provides recreational benefits for humans. This value is obtained from people's time and travel costs on visiting a site (Stelk and Christie, 2014).

Hedonic Pricing Method

The hedonic pricing method mostly reflects changes in housing or land prices, reflecting the value of the adjacent environmental attributes. This method can be used for estimating the economic costs or benefits attributed to noise, water pollution, air pollution, landscapes of or adjacent to recreational sites (Stelk and Christie, 2014). It is commonly used to estimate the value of ecosystem services involved in providing facilities and welfare. The value of welfare services provided by ecosystems is frequently indicated by the price of an asset (Mehvar et al., 2018). In other words, it is the estimated impact of environmental attributes on market goods prices (de Groot et al., 2020).

Stated Preference approaches

Stated preference techniques ask people to respond to hypothetical positions, and their responses are used for inferring monetary value based on demand (Stelk and Christie, 2014).

Contingent Valuation Method

This is the most commonly used method for determining consumptive and non-consumptive values, and it is based on a survey in which people are asked if they are willing to pay (WTP) for an ecosystem service (Mehvar et al., 2018).

Contingent choice Method

WTP is based on the selection from among the various hypothetical scenarios of ecosystem status (Mehvar et al., 2018).

Benefit Transfer approach

The value of ecosystem services at the policy site is estimated using the available data and information from the various previous studies (Mehvar et al., 2018; de Groot et al., 2020) for similar usage.

2. Methodology

Although many valuation approaches have been proposed, most of them are intended to improve our understanding of ecosystem services with complex and diverse economic and social characteristics. This study reviewed and studied five major guidelines for valuing wetland ecosystem services and articles on valuation and estimating the cost of damages inflicted on wetland ecosystem services. It attempted to develop a pattern model for integrated economic valuation and damages estimation to ecosystems. Following a comparative review of the selected articles that have been published and their instructions related to the topic of this research, the step-by-step process of economic valuation of ecosystem services and estimation of the damage cost inflicted

Table 1

Ecosystem services of inland and coastal wetlands (Merriman and Murata, 2016; Environmental Management Division, 2019; Barbier, 2013).

Determine Production of fish, fruits, grains Provisioning Freshwater supply Water storage, supply of drinking water Provisioning Fiber, fuel, and other raw materials Production of fimber, fuel wood, peat, fodder Genes for resistance to plant pathogens Genetic resources Genes for resistance to plant pathogens Genes for resistance to plant pathogens Ornamental species (e.g., Aquarium fish) Regulation Air quality regulation e.g., trapping of dust particles Regulating Air quality regulation Regulation of greenhouse gasses, temperature, precipitation, and other climatic processes Regulation Hydrological regulation Groundwater recharge, / drainage, regulation, and storage of water for agriculture or industry Resultion Pollution control and detoxification Removal of nutrients and contaminants Eresting of water for agriculture or industry Food control Presoring soil and preventing structural change (coastal regulation or flood control, protection against storm Cultural hazard regulation This service is specific to coastal wetland) W(Weakening or scattering of waves, the barrier against the wind) Biological control Pest control and pollination Cultural heritage Spiritul and inspiration Personal feelings and well-being (may cultures plac			
Freshwater supply Water storage, supply of drinking water Fiber, fuel, and other raw materials Production of timber, fuel wood, peat, fodder Genetic resources Genetic resources Genetic resources (e.g., Aquarium fish) Genetic resources (e.g., Aquarium fish) (e.g., Aquarium fish) (e.g., Aquarium fish) Regulating (e.g., Aquarium fish) (finate regulation (e.g., atapping of dust particles (finate regulation figure regulation, and other climatic processes (finate regulation of water for agriculture or industry Regulating regulation of water for agriculture or industry (finate regulation ochtrol and detoxification (finate regulation ochtrol, ecostal wetland) (finate regulation ochtrol, protection against storm (finits service is specific to coastal wetland) (Weindering or scattering of waves, the barrier against the wind) Biological control Pest control and pollination Cultural heritage Cultural heritage Cultural walues on the wethand and have specific religious printual values on the wethand and have specific religious printual values on the wethand and have specific religious printual values on the wethand and have specific religious printual values on the wethand and have specific religious printual values on the wethand and have specific religious printual values on the	Example	Role of wetland structure/function	Type of ecosystem services
Fiber, fuel, and other raw materials Production of timber, fuel wood, peat, fodder Genetic resources Genes for resistance to plant pathogens Ornamental species (e.g., Aquarium fish) (This service is specific to coastal wetland) e.g., trapping of dust particles Regulating Air quality regulation e.g., trapping of dust particles Regulating Climate regulation Regulation of greenhouse gasses, temperature, precipitation, and other climatic processes Hydrological regulation, and other recharge, / drainage, regulation, and storage of water for agriculture or industry Pollution control and detoxification Removal of nutrients and contaminants Erosion control Preserving soil and preventing structural change (coastal erosion, etc.) Disturbance and natural hazard regulation (Weakening or scattering of waves, the barrier against the wind) Biological control Pers control and pollination Cultural heritage Sense of place and belonging Spiritual and inspiration Personal feelings and well-beling (many cultures place practices associated with it). Recreational Opportunities for torurism and recreational activities Aesthetics Educational Opportunities for formal and non-formal education Biological control Opportunities for formal and non-formal e	Food production	Production of fish, fruits, grains	Provisioning
Genetic resources Genes for resistance to plant pathogens Ornamental species (e.g., Aquirum fish) Cfliniserrice is specific to coastal wetland) e.g., trapping of dust particles Regulation Air quality regulation e.g., trapping of dust particles Regulation of greenhouse gases, temperature, mercipitation, and of ther climatic processes Regulation, and other climatic processes Hydrological regulation Groundwater recharge, / drainage, regulation, and storage - Pollution control and detoxification Removal of nutrients and contaminants - Forsion control Preserving soil and preventing structural change (coastal errosion, etc.) - Disturbance and natural hazard regulation Flood control, protection against storm - Cultural heritage Sense of place and belonging Cultural Biological control Pest control and belobiling (many culture place spiritual values on the wetland and have specific religious practices associated with it). - Recreational Opportunities for formal and non-formal education - Asstructures of wetlands, appreciation of natural features - - Biological control Opportunities for formal and non-formal education - - Retritage Opportunities for tourism an	Freshwater supply	Water storage, supply of drinking water	
Containent a species (e.g., Aquarium fish) (This service is specific to coastal wetland) Regulation Air quality regulation e.g., trapping of dust particles Regulating Climate regulation Regulation of greenhouse gasses, temperature, Regulating precipitation, and other climatic processes For an entropy of dust particles For an entropy of dust particles Hydrological regulation Groundwater recharge, / drainage, regulation, and storage For an entropy of dust particles Pollution control and detoxification Removal of nutrients and contaminants For sorion, etc.) Pollution control Preserving soil and preventing structural change (coastal errors) For an entropy of dust particles Pollution control Regulation (Weakening or scattering of waves, the barrier against the wind) Image: Sorie (Control and pollination Starting and inspiration Personal feelings and well-being (many cultures place sprificul values on the wetland and have specific religious practices associated with it). Cultural Recreational Opportunities for tourism and recreational activities Sories of place and holon, formal education Recreational Opportunities for formal and non-formal education For an entropy of the entrop	Fiber, fuel, and other raw materials	Production of timber, fuel wood, peat, fodder	
(This service is specific to coastal wetland) e.g., trapping of dust particles Regulating Air quality regulation e.g., trapping of dust particles Regulating Climate regulation Regulation of greenhouse gasses, temperature, precipitation, and other climatic processes Regulation, and storage Hydrological regulation Groundwater recharge, / drainage, regulation, and storage of water for agriculture or industry Pollution control and detoxification Removal of nutrients and contaminants Erosion control Erosion control Preserving soil and preventing structural change (coastal erosion, etc.) Erosion, etc.) Disturbance and natural hazard regulation Flood control, protection against storm Cultural Biological control Pest control and pollination Cultural Spiritual heritage Sense of place and belonging Cultural Spiritual and inspiration Personal feelings and well-being (many cultures place spiritual values on the wetland and have specific religious practices associated with it). Recreational Aesthetics esthetic features of wetlands, appreciation of natural features Supporting Biolowersity and nursery Habitat for Istablished species or transient species Supporting Soil formation Sediment retention and accumulation of organic ma	Genetic resources	Genes for resistance to plant pathogens	
Air quality regulation e.g., trapping of dust particles Regulating Climate regulation Regulation of greenhouse gases, temperature, precipitation, and other climatic processes Prescripitation, and other climatic processes Hydrological regulation Groundwater recharge, / drainage, regulation, and storage of water for agriculture or industry For agriculture or industry Pollution control and detoxification Removal of nutrients and contaminants For agriculture or industry Pollution control Preserving soil and preventing structural change (coastal corsion, etc.) Food control, protection against storm Disturbance and natural hazard regulation Flood control, protection against storm Cultural for agriculture or industry Guiture detextification Preserving soil and preventing of waves, the barrier against the wind) Cultural for agriculture or industry Disturbance and natural hazard regulation Preserving and helonging Cultural Guiture detextification Sense of place and belonging Cultural Guiture detextification Sense of place and belonging Cultural Guiture detextification Opportunities for tourism and recreational activities Sense of place and belonging Cultural Recreational Opportunities for tourism and recreational activities Sense of place and well-being (Ornamental species	(e.g., Aquarium fish)	
Climate regulation Regulation of greenhouse gasses, temperature, precipitation, and other climatic processes Hydrological regulation Groundwater recharge, / drainage, regulation, and storage of water for agriculture or industry Pollution control and detoxification Removal of nutrients and contaminants Erosion control Preserving soil and preventing structural change (coastal erosion, etc.) Disturbance and natural hazard regulation Flood control, protection against storm (This service is specific to coastal wetland) (Weakening or scattering of waves, the barrier against the 	(This service is specific to coastal wetland)		
precipitation, and other climatic processes Hydrological regulation Groundwater recharge, / drainage, regulation, and storage of water for agriculture or industry Pollution control and detoxification Removal of nutrients and contaminants Erosion control Preserving soil and preventing structural change (coastal erosion, etc.) Disturbance and natural hazard regulation Flood control, protection against storm (This service is specific to coastal wetland) (Weakening or scattering of waves, the barrier against the wind) Biological control Pest control and pollination Cultural heritage Sense of place and belonging Cultural Spiritual and inspiration Personal feelings and well-being (many cultures place spiritual values on the wetland and have specific religious practices associated with it). Opportunities for tourism and recreational activities Aesthetics esthetic features of wetlands, appreciation of natural features Supportunities for formal and non-formal education Bioloyersity and nursery Habitat for Established species or transient species Supporting Soil formation Sediment retention and accumulation of organic matter	Air quality regulation	e.g., trapping of dust particles	Regulating
of water for agriculture or industry Pollution control and detoxification Removal of nutrients and contaminants Erosion control Preserving soil and preventing structural change (coastal erosion, etc.) Disturbance and natural hazard regulation Flood control, protection against storm (This service is specific to coastal wetland) (Weakening or scattering of waves, the barrier against the wind) Biological control Pest control and pollination Cultural heritage Sense of place and belonging Cultural Spiritual and inspiration Personal feelings and well-being (many cultures place spiritual values on the wetland and have specific religious practices associated with it). Cuportunities for tourism and recreational activities Aesthetics esthetic features of wetlands, appreciation of natural features Cuportunities for formal and non-formal education Biolodiversity and nursery Habitat for Established species or transient species Supporting	Climate regulation		
Erosion control Preserving soil and preventing structural change (coastal erosion, etc.) Disturbance and natural hazard regulation Flood control, protection against storm (This service is specific to coastal wetland) (Weakening or scattering of waves, the barrier against the wind) Biological control (Weakening or scattering of waves, the barrier against the wind) Cultural heritage Sense of place and belonging Cultural Spiritual and inspiration Personal feelings and well-being (many cultures place spiritual values on the wetland and have specific religious practices associated with it). Versonal feelings and recreational activities Recreational Opportunities for tourism and recreational activities Versonal feelings and non-formal education Educational Opportunities for formal and non-formal education Supporting Biodiversity and nursery Habitat for Established species or transient species Supporting Soil formation Sediment retention and accumulation of organic matter Supporting	Hydrological regulation	0, 0, 0, 0	
erosion, etc.) Disturbance and natural hazard regulation (This service is specific to coastal wetland) (Weakening or scattering of waves, the barrier against the wind) Biological control Pest control and pollination Cultural heritage Spiritual and inspiration Personal feelings and well-being (many cultures place spiritual values on the wetland and have specific religious practices associated with it). Recreational Opportunities for tourism and recreational activities esthetic features of wetlands, appreciation of natural features Educational Biodiversity and nursery Habitat for Established species or transient species Soil formation Sediment retention and accumulation of organic matter	Pollution control and detoxification	Removal of nutrients and contaminants	
(This service is specific to coastal wetland) (Weakening or scattering of waves, the barrier against the wind) Biological control Pest control and pollination Cultural heritage Sense of place and belonging Cultural Spiritual and inspiration Personal feelings and well-being (many cultures place spiritual values on the wetland and have specific religious practices associated with it). Cultural Recreational Opportunities for tourism and recreational activities	Erosion control		
wind) Biological control Pest control and pollination Cultural heritage Sense of place and belonging Cultural Spiritual and inspiration Personal feelings and well-being (many cultures place spiritual values on the wetland and have specific religious practices associated with it). Cultural Recreational Opportunities for tourism and recreational activities	Disturbance and natural hazard regulation	Flood control, protection against storm	
Cultural heritage Sense of place and belonging Cultural Spiritual and inspiration Personal feelings and well-being (many cultures place spiritual values on the wetland and have specific religious practices associated with it). Sense of place and belonging Cultural Recreational Opportunities for tourism and recreational activities Sense of place and personal education of natural features Sense of place and non-formal education Biodiversity and nursery Habitat for Established species or transient species Supporting Soil formation Sediment retention and accumulation of organic matter Supporting	(This service is specific to coastal wetland)		
Spiritual and inspiration Personal feelings and well-being (many cultures place spiritual values on the wetland and have specific religious practices associated with it). Recreational Opportunities for tourism and recreational activities Aesthetics esthetic features of wetlands, appreciation of natural features Educational Opportunities for formal and non-formal education Biodiversity and nursery Habitat for Established species or transient species Supporting Soil formation Sediment retention and accumulation of organic matter	Biological control	Pest control and pollination	
spiritual values on the wetland and have specific religious practices associated with it). Recreational Opportunities for tourism and recreational activities Aesthetics esthetic features of wetlands, appreciation of natural features Educational Opportunities for formal and non-formal education Biodiversity and nursery Habitat for Established species or transient species Supporting Soil formation Sediment retention and accumulation of organic matter	Cultural heritage	Sense of place and belonging	Cultural
Recreational Opportunities for tourism and recreational activities Aesthetics esthetic features of wetlands, appreciation of natural features Educational Opportunities for formal and non-formal education Biodiversity and nursery Habitat for Established species or transient species Supporting Soil formation Sediment retention and accumulation of organic matter	Spiritual and inspiration	spiritual values on the wetland and have specific religious	
Aesthetics esthetic features of wetlands, appreciation of natural features Educational Opportunities for formal and non-formal education Biodiversity and nursery Habitat for Established species or transient species Supporting Soil formation Sediment retention and accumulation of organic matter	Recreational	1	
Biodiversity and nursery Habitat for Established species or transient species Supporting Soil formation Sediment retention and accumulation of organic matter	Aesthetics	esthetic features of wetlands, appreciation of natural	
Soil formation Sediment retention and accumulation of organic matter	Educational	Opportunities for formal and non-formal education	
	Biodiversity and nursery	Habitat for Established species or transient species	Supporting
Nutrient cycle Storage, retrieval, processing, and acquisition of nutrients	Soil formation	Sediment retention and accumulation of organic matter	
	Nutrient cycle	Storage, retrieval, processing, and acquisition of nutrients	

on wetland ecosystems as a result of development activities is presented in six stages. The benefit transfer method was used in this research because it seems suitable for developing countries such as Iran that face time and budget constraints in valuation studies. Fig. 1 depicts the steps of the proposed conceptual framework.

3. Results

Step 1: Identify and classify the types of ecosystem goods and services related to wetland ecosystem influenced by development activities with emphasis on comparing the current and situation and predicting future impact trends related to the types of land- use surrounding site and ecosystems within the environmental impact scope of the development activities using the DP-SIR model (Identifying natural and human impacts on ES and assessing the status and vulnerability of ecosystem services and changing trend of ecosystem services)

Wetlands are affected by human activities and natural events:

Wetland ecosystem services change in response to changes in land use. Therefore, it is important and crucial to study and predict the influence of both natural impacts (climate change) and human interventions on wetland ecosystem services (Langan et al., 2019). Among the most important direct human driving forces affecting wetlands are land-use changes, the increasing emission of pollutants, the discharge of sewage and waste into wetlands, and the over-exploitation of wetland resources. Other direct driving forces include effective natural events, including droughts and climate change (such as seawater fluctuations). Population growth is among the most important indirect driving forces. Some effects are common to inland and coastal wetlands, and some are exclusive to coastal wetlands (e.g., the consequences of seawater fluctuations on wetland ecosystem services). Therefore, the effects on ecosystem services will be different. Accordingly, it is necessary to identify the type of wetland ecosystem in terms of being inland or coastal and the status of wetlands in Ramsar Wetlands or Montreux Records. In the ecosystem services approach,

The DPSIR model is suggested to understand the stakeholders better. The DPSIR model is used to determine management strategies against the vulnerability of ecosystem services. DPSIR is a useful tool for policies, plans, and programs to follow effective measures (Serrano, 2012). The inclusion of "Impact on Ecosystem Services" at the core of the DPSIR has been proposed for ecosystembased management, which has led to the formation of the DP-SIR framework. DPSER has the flexibility and structural advantages of DPSIR and the capability to set the essential metrics for each level of DPSER, e.g., ecosystem service trade-offs (Mercado-Garcia et al., 2018). The ecosystem service approach provides a basis for evaluating the benefits of ecosystems and estimating their values (ten Brink et al., 2011bib41). The most important valuation methods proposed for different types of ecosystem services for coastal and inland wetlands of Iran are listed in Table 2. In the column on the examples of different types of ecosystem services, the services that are specific to coastal wetlands are written and specified. Considering that some ecosystem services are different in inland and coastal wetlands, the valuation methods are different in some cases. For example, the damage cost avoided method has been proposed for the ecosystem service of protection against storm and coastal flooding, (Mehvar et al., 2018) specifically used for coastal wetlands. However, due to the similarities in most types of ecosystem services provided by coastal and inland wetlands, many similar valuation methods are used for coastal and inland wetlands.

Step 2: Identifying spatiotemporal scales and how to determine beneficiaries and stakeholders related to each type of ecosystem service:

Define the boundaries (temporal and spatial scales)

Natural asset conditions affect ecosystem functions, processes, and services at different scales. Therefore, considering an appropriate scale is critical for monitoring and analyzing ecological landscape patterns and ecosystem services. Many ecosystem services, such as recreation, primary production, and microclimate regulation, are site-specific. At

J. Badamfirooz, R. Mousazadeh and H. Sarkheil

Table 2

Most important valuation methods proposed for different types of ecosystem services for coastal and inland wetland of Iran reproduced from [(Thapa et al., 2020; Baral et al., 2016; Wondie, 2018; Li et al., 2020; Zhou et al., 2020; Environmental Management Division, 2019; Gómez-Baggethun et al., 2019; Gunderson et al., 2016; Barbier, 2019; Qian and Linfei, 2012; Souza et al., 2014; Demirbugan, 2019; GEF International Waters: Learning Exchange and Resources Network (IW:LEARN) 2748; Briones-Hidrovo et al., 2020)].

The most important proposed valuation methods	Example	Type of ecosystem service
Market price method	Food production (agricultural products such as legumes, fruits,	Provisioning
Production function approach	vegetables, mushrooms, fish, and aquaculture and livestock	-
Replacement cost	products)	
Market price method	Freshwater supply for domestic (drinking water, washing) and	
Replacement cost	irrigation uses	
Production function approach	ŭ	
Market price method	Raw materials (reed, fodder, timber, sand, and peat)	
Production function approach		
Replacement cost		
Market price method	Medicinal resources	
Production function approach		
Market price method	Genetic resources	
Production function approach		
Market price method	Ornamental resources	
Production function approach	(This service is specific to coastal wetland)	
Damage cost avoided method	Erosion control, soil retention, and runoff/sediment balance and	Regulating
Replacement cost	conservation	Regulating
Shadow project method	conservation	
Defensive Expenditure		
Production function approach	Water flow regulation (flood control)	
Damage cost avoided	Water flow regulation (flood control)	
Replacement cost		
Shadow project method		
Production function approach	The second se	
Damage cost avoided	Treatment and improvement of water quality (pollution control	
Replacement cost	and removal of pollutants)/ waste treatment	
Production function		
Defensive expenditure		
Hedonic price method	Climate regulation (global, regional, and local)(temperature	
Damage cost avoided	retention/rainfall)	
Replacement cost	Gas Regulation (carbon sequestration and oxygen emission)	
Social carbon cost		
Damage cost avoided		
Production function approach		
Market price		
Production function approach	Groundwater recharge	
Replacement cost	Soil retention	
Production function approach		
Damage cost avoided		
Replacement/Substitute cost	Disturbance and natural hazards regulation (Coastal protection	
Production function approach	against storm by wave dissipation, water balance, and flood	
Damage cost avoided	control)	
Hedonic price method	(This service is specific to coastal wetland)	
Shadow project method	(
Defensive Expenditure		
Replacement cost	Biological control (Wetland as a habitat for the natural control of	
Production function approach	plants and animals acts the natural control of predators and	
Market Prices	parasites/ pest regulation).	
		Cultural
Travel cost Contingent valuation method	Recreation, ecotourism and commercial fishing, recreational	Cultural
0	fishing, and water sports (local recreational opportunities, etc.)	
Hedonic price method		
Choice Modeling		
Production function approach		
Market price		
Contingent valuation method	Culture and art (architecture, historical values)	
Contingent valuation method Hedonic price method	Culture and art (architecture, historical values)	
Contingent valuation method Hedonic price method Production function approach		
Contingent valuation method Hedonic price method Production function approach Contingent valuation method	Culture and art (architecture, historical values) Spiritual values	
Contingent valuation method Hedonic price method Production function approach Contingent valuation method Hedonic price method		
Contingent valuation method Hedonic price method Production function approach Contingent valuation method Hedonic price method Decision science approach ¹		
Contingent valuation method Hedonic price method Production function approach Contingent valuation method Hedonic price method		
Contingent valuation method Hedonic price method Production function approach Contingent valuation method Hedonic price method Decision science approach ¹		
Contingent valuation method Hedonic price method Production function approach Contingent valuation method Hedonic price method Decision science approach ¹ Travel cost method	Spiritual values	
Contingent valuation method Hedonic price method Production function approach Contingent valuation method Hedonic price method Decision science approach ¹ Travel cost method Random utility/discrete choice ²	Spiritual values	
Contingent valuation method Hedonic price method Production function approach Contingent valuation method Hedonic price method Decision science approach ¹ Travel cost method Random utility/discrete choice ² Travel Cost Market price method	Spiritual values	
Contingent valuation method Hedonic price method Production function approach Contingent valuation method Hedonic price method Decision science approach ¹ Travel cost method Random utility/discrete choice ² Travel Cost Market price method Contingent valuation method	Spiritual values	
Contingent valuation method Hedonic price method Production function approach Contingent valuation method Hedonic price method Decision science approach ¹ Travel cost method Random utility/discrete choice ² Travel Cost Market price method Contingent valuation method Production function approach	Spiritual values Scientific, research, and educational activities	
Contingent valuation method Hedonic price method Production function approach Contingent valuation method Hedonic price method Decision science approach ¹ Travel cost method Random utility/discrete choice ² Travel Cost Market price method Contingent valuation method Production function approach Replacement cost	Spiritual values	
Contingent valuation method Hedonic price method Production function approach Contingent valuation method Hedonic price method Decision science approach ¹ Travel cost method Random utility/discrete choice ² Travel Cost Market price method Contingent valuation method Production function approach Replacement cost Contingent valuation method	Spiritual values Scientific, research, and educational activities	
Contingent valuation method Hedonic price method Production function approach Contingent valuation method Hedonic price method Decision science approach ¹ Travel cost method Random utility/discrete choice ² Travel Cost Market price method Contingent valuation method Production function approach Replacement cost Contingent valuation method Hedonic price method	Spiritual values Scientific, research, and educational activities esthetic value	
Contingent valuation method Hedonic price method Production function approach Contingent valuation method Hedonic price method Decision science approach ¹ Travel cost method Random utility/discrete choice ² Travel Cost Market price method Contingent valuation method Production function approach Replacement cost Contingent valuation method	Spiritual values Scientific, research, and educational activities	

J. Badamfirooz, R. Mousazadeh and H. Sarkheil

Table 2 (continued)

The most important proposed valuation methods	Example	Type of ecosystem service	
- Replacement cost	Provision and preservation of habitat for plants and animals/	Life supporting and habitat	
- Production function approach	biodiversity protection		
- Contingent valuation method			
- Hedonic price method			
- Market price			
- Damage cost avoided			
-Damage cost avoided	Soil formation (storage of organic matter)		
- Contingent valuation method			
- Replacement cost	Nutrient cycle		
- Damage cost avoided			
- Production function approach			
- Contingent valuation method	Conservation of genetic diversity (high capacity to support		
- Production function approach	biodiversity by species with higher genetic diversity than other		
	species, conservation of gene reservoirs)		
- Production function approach	Preserving the life cycle of migratory species (including nursery		
- Contingent valuation method	service for commercially valuable fish species)		
	Primary production		
- Production function approach			

¹ Decision science approach: This method is used to estimate the value of cultural and spiritual services. The decision-making science approach uses an advisory process to produce information about individuals' values. This information helps individuals understand and evaluate the multiple properties of contradictions. The ultimate goal is for the individual or group to rate alternatives (e.g., various projects); then, realizing the differences in the dimensions and characteristics of the alternatives, one of them can be selected according to the scores. The score of an alternative is usually higher only in some dimensions (aspects), and not all, which means that contradictions arise inevitably when choosing between alternatives (Forest Europe growing life, 2021).

² Random utility/discrete choice: This method is used to estimate the value of recreational services. Discrete selection / random utility models are derived from this empirical assumption: Individuals know their priorities with certainty, but these priorities have components that the empirical observer does not have access to. Thus, individuals' priority parameters can be retrieved statistically up to reaching a random error component. This econometric approach is used to estimate modern models of travel costs (Forest Europe growing life, 2021). In general, this method shows among the options with different levels of ecosystem services and different costs, which option is preferred.

the same time, erosion control, flood control, and water supply are addressed on a landscape or watershed scale, and climate regulation associated with global carbon sequestration acts on a global scale. In general, the appropriate scale for analyzing ecosystem services can be defined by the spatial and temporal dimensions to which service delivery is most dependent (Zarandian, 2015). The goods and services offered by natural ecosystems are subject to the constraints of a natural factor called "scale," without which different economic and ecosystem assessments cannot be realistic. In terms of ecological or economic viewpoints, scales are raised concerning the spatial and temporal dimensions of the occurrence of natural phenomena. In other words, specific spatial and temporal conditions predispose the emergence of ecosystem services in terms of scale. Many economic processes related to revenue generation and market exchanges and their governing conditions show their effectiveness and efficiency depending on the necessary scales.

By presenting the net value of environmental benefits over specific periods, the temporal boundaries for the continuation of ecological processes in each ecosystem will also be analyzed. In this way, calculating the values of the current flows of ecosystem goods and services momentarily and for a short period of time will be avoided. The unsustainabilities due to the current withdrawals and the consequences on the decline of environmental resources in the coming years, accompanied by a reduction in the flow of economic benefits related to ecosystem services, will be considered. Predictable changes in the value of the resulting goods and services should be measured following the Conventional discount rates for longer time horizons (20 to 120 years). Therefore, momentary approaches can still have practical capabilities for those ecosystems that have been less degraded by human interventions due to the remoteness from the scope of development activities (DoE 2013).

How to screen key goods and services of wetland ecosystems with the participation of stakeholders

In the first step, it is necessary to determine the "current and probable future situation in the production or non-production of various ecosystem goods and services," "services of the most importance," and "services with the most probability of future decline."

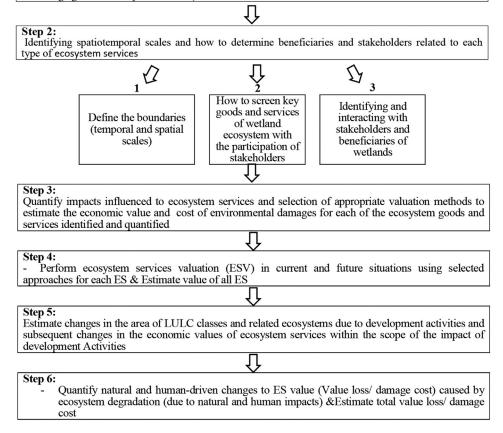
Identifying and interacting with stakeholders and beneficiaries of wetlands

Wetland stakeholders and beneficiaries are different in terms of wetland type and functions/services/benefits. Stakeholders may reside both upstream and downstream of a wetland. For example, although only people living around a wetland can directly benefit from fishing, many people living farther downstream of the wetland may benefit from its flood control function. For example, those who benefit from the water purification value may live in a town that discharges sewage into the wetland. In contrast, the flood control function may benefit people living downstream. Some stakeholders do not live near wetlands. This is especially true when stakeholders consider wetlands' intrinsic/existence benefits (e.g., biodiversity and cultural heritage) to benefit the general public and more individuals. This demonstrates the importance of identifying the stakeholders who benefit from the functions/services of the wetland being valued (Kyophilavong, 2011).

Identifying stakeholders (e.g., local communities, NGOs, authorities, etc.) as an essential factor helps better understanding the site, key ecosystem services, and beneficiaries. After selecting the ecosystem services to be valued, it is required to identify stakeholders to understand better how to use them (Merriman and Murata, 2016). How to engage stakeholders is an important factor in ensuring the sustainability of wetland ecosystems. The broader the ecological scales, the wider the range of stakeholders with different capacities are expected to interact. How to identify and analyze such stakeholders is a topic that this study will address. Methods such as interviews with experts, scholars, and members of local communities will be used to identify the real stakeholders. The most important scales to be considered by stakeholders will be international, national, provincial, local, household, and individual scales.

- Step 3: Quantify impacts influenced to ecosystem services and selection of appropriate valuation methods to estimate the economic value and cost of environmental damages for each of the ecosystem goods and services identified and quantified
- For the economic valuation of any service, the most appropriate method should be identified and used. The types of ecosystem

Step 1: Identify and classify the types of ecosystem goods and services related to wetland ecosystem influenced by development activities with emphasis on comparing the current and situation and predicting future impact trends related to the types of land- use surrounding site and ecosystems within the environmental impact scope of the development activities using the Driving force-Pressure-State-Impact-Response (DPSIR) model (Identifying natural and human impacts on ES and assessing the status and vulnerability of ecosystem services and changing trend of ecosystem services)



services and the most important valuation methods are presented in Table 2.

Step 4. Perform ecosystem services valuation (ESV) in current and future situations using selected approaches for each ES & Estimate the value of all ES

If the benefit transfer approach is chosen; then, the value coefficients of Costanza et al. (2014) or De Groot et al. (2012) can estimate each land use/land cover type's ecosystem service values Eq. (1). The total value of ecosystem services for the years considered is calculated by multiplying the area of a certain land-use type in the adjusted coefficients of the value of ecosystem services, derived from the weight coefficients of ecosystem services per hectare of each biome.

$$ESV = \sum \left(A_k * VC_k \right) \tag{1}$$

where;

ESV= Estimated total value of the ecosystem service, Ak=area (ha), and VCk= Value coefficient for the desired ecosystem (US dollars/hectare/year), for example, for the land use type k. The percentage change in ESV_S in the studied years is calculated based on Eq. (2), as below.

$$Percantage \ ESV = \left(\frac{ESV_{t2} - ESV_{t1}}{ESV_{t1}}\right) \times \ 100 \tag{2}$$

Where; ESV t2 (US dollars/ha/year)= estimated value of ecosystem services in recent years, and ESV t1 (US dollars/ha/year)= estimated value of ecosystem services in the previous year. Positive values indicate an increase in ESVS, while negative values show a decrease in ESVS. The values of services provided by the unique functions of the ecosystem in Fig. 1. Conceptual framework of research methodology.

the study area are estimated using Eq. (3), as follow:

$$ESV_f = \sum \left(A_k * V C_{fk} \right) \tag{3}$$

ESVf= Estimated ESV of the function f, Ak=area (ha), and VCfk = value coefficient (USD/ha/year) for the land use type k (Msofe et al., 2020). The economic value of ecosystems can be computed as follows:

$$EV = si * pi$$
 (4)

Where; si is the amount of supply and pi is the "shadow price" for the ecosystem service. The total economic value is calculated as follows (Demirbugan, 2019):

$$TEV = \sum s_i p_i \tag{5}$$

Step 5: Estimate changes in the area of LULC classes and related ecosystems due to development activities and subsequent changes in the economic values of ecosystem services within the scope of the impact of development Activities

One common method for estimating damage to ecosystems is to monitor changes in ecosystem services over specific periods. By comparing the changes of ecosystems in different periods, the amount of damage can be estimated. For example, changes in ESV can be assessed by linking land-use change to ESV valuation (Xiao et al., 2018). The dynamicity index is used to calculate the rate of change in land cover, which is calculated as follows:

$$K = \frac{U_b - U_a}{U_a} \times \frac{1}{T} \times 100\% \tag{6}$$

where; K| is the dynamicity index, Ua and Ub are the LULC area at the beginning and end of the studied periods, and T is the number of years studied (Qian et al., 2018). The following formula can also evaluate the LULC spatial-temporal changes:

$$CP - LULC_k = \frac{LULC_{end} - LULC_{start}}{LULC_{start}} \times 100$$
(7)

 $CP - LULC_k$ Is the change in the area of the land use type k, LUL-Cend, and LULCstart are respectively the area of the land use type k in the past and present years[4].

Step 6: Quantify natural and human-driven changes to ES value (Value loss/ damage cost) caused by ecosystem degradation (due to natural and human impacts) & Estimate total value loss/ damage cost

After the estimates, a dynamic assessment of the effect of ecosystem degradation on the supply of ecosystem services and the resulting economic damage will be required. Therefore, the following calculation should be performed based on the balance of ecosystem services to obtain a net value.

$$ESA = \Delta ES_n = \sum ES_a - \sum ES_b$$
(8)

In which; ΔESn is the net value of ecosystem services in dollars/year, and ES is the total value of all ecosystem services offered before (b) and after (a) of the development activity in dollars or IRR/year. This only applies when land-use change is directly involved in development activities (Briones-Hidrovo et al., 2020).

Choose the right discount rate

The maximum social discount rate used to evaluate environmental assets, environmental damage assessment of development projects, and economic evaluation of investment projects in Iran are 5% (Nazari, 2020).

■ Economic Valuation and Estimation of Damages cost to Wetland Ecosystem Services (Loss of Value of ES) Due to Development Activities Using Benefit Transfer Method:

The benefit transfer approach is a useful method for developing countries (Chaikumbung et al., 2016). The benefit transfer method will be appropriate when there is insufficient time to conduct economic valuation or environmental damage cost assessment studies. This method uses the average standardized values of ecosystem services in each biome (de Groot et al., 2020). The following points are worth noting while estimating ES costs:

To calculate the ES costs of each biome using the value/benefit transfer method, ESVs can be retrieved from databases ESVD, (de Groot et al., 2020), TEEB, (Van der Ploeg et al., 2010); Costanza et al. (2014), or De Groot et al. (2012). The results of related studies are very important when using the benefits transfer method. To estimate the economic value of ecosystem goods and services by the benefit transfer method, the estimated ESVs of databases TEEB (Van der Ploeg et al., 2010) and ESVD (de Groot et al., 2020) or De Groot et al. (2012) can be used for some values | in the study area (e.g., ESV of land uses around the site of development activities, such as coastal or inland wetlands, rangelands, and temperate and tropical forests). The values estimated by Costanza et al. (2014) or ESVD (de Groot et al., 2020) can be used for ecosystem services related to agricultural lands around the development sites. Using the economic values available in the database of TEEB (Van der Ploeg et al., 2010) or ESVD (de Groot et al., 2020) and according to the ecological conditions of Iran, a minimum value can be adjusted for the country over a period of one year. The relevant values should be updated using the data of older databases (e.g., de Groot et al., 2020). Dollar values can be updated from the reference site of areppim (Areppim information 2021). Finally, based on the area of the

ecosystems affected by the development activity multiplied by the average "values of"/"costs of damage to" ecosystem services per biome, the total economic value loss (total cost of environmental damage) can be estimated.

We can study the section on economic indicators in the statistics related to the gross domestic product (GDP) published by the Central Bank of the Islamic Republic of Iran (CBI, 2021) and/or the summary report of the economic developments in this country on the website of this bank to take into account the share of the total economic value the relevant ecosystems of Iran's GDP and estimate the share of lost economic value in the study area of the country's GDP.

In the benefit transfer method, the original global ecosystem service valuation data extracted from the Ecosystem Services Value Database (de Groot et al., 2020) are adjusted in accordance with Eq. (9) by taking into account the difference in the income elasticity of the marginal willingness to pay for Iran. The adjusted values of wetland ecosystem services in Iran are based on a dollar to Iranian Rial exchange rate (the NIMA currency (Persian acronym for "Integrated System of Foreign Exchange Transactions"), 230,000 IRR to USD) (IPRC 2021).

$$WTP_{PS} = WTP_{SS} (GDP_{PS}/GDP_{SS})^{\varepsilon}$$
(9)

 ε = Income elasticity of marginal willingness to pay, WTP_{PS}= Willingness to pay at the policy site (destination, the country where the value is used), WTP_{SS}= Willingness to pay at the site under study (origin, the country where the values transferred are originally calculated and transferred), GDP_{PS} and GDP_{SS}: GDP per capita in PPP (Purchasing Power Parity) dollars respectively at the policy site and the site under study (origin) (Figueroa and Pasten, 2012).

It is to be mentioned that Iran's per capita GDP to the world average and income elasticity of willingness to pay is estimated from the economic indicators GDP per capita, PPP (current international \$) available at the World Bank website (The World Bank/Data, 2021).

The mean coefficients of standardized values of ecosystem services per hectare of coastal and inland wetlands and other relevant biomes (de Groot et al., 2020) were updated based on the price levels in 2021 using the reference site of areppim (Areppim information 2021). Then the corresponding values were adjusted (Figueroa and Pasten, 2012) for Iran according to Eq. (9) (Tables 3,4).

It should be noted that taking into account the definition of the spatial scale of the study area, the various types of land use around the wetland site and/or the ecosystems in the area influenced by the environmental effects resulting from development activities such as forests, woodlands, rangelands, and farmlands can also be considered in the calculations related to the values and damage costs of ecosystem services in estimating the value and/or cost of the damages to ecosystem services in Iranian wetlands. Table 3 shows the mean of the standardized values of the ecosystem services per hectare of the mentioned ecosystems that have been adjusted for Iran.

The mean of the adjusted ecosystem service value coefficients of the Iranian coastal (mangrove) and inland wetlands per hectare based on price levels in 2021 are listed in Table 4 (in IRR and USD). As shown in table 4, the sum of the "means" of the adjusted ecosystem service values per hectare for the Iranian coastal mangrove and inland wetland ecosystems are estimated to be 67,665 USD and 42,171 USD (15,565 and 9698 million IRR), respectively. The sum of the mean of the estimated values related to the provisioning, regulating, and life support services per hectare for the coastal wetlands is estimated to be higher than that of the inland wetlands. In contrast, the estimated mean value of the cultural services for the inland wetlands is higher than that of the coastal wetlands.

As shown in Table 4, water supply and food production services are of the highest value for coastal wetlands and inland wetlands, respectively, among the provisioning services.

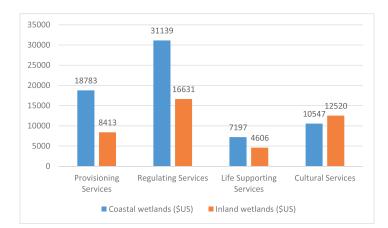
Furthermore, the disturbance regulation service is the most valuable regulating service for coastal and inland wetlands. The genetic diver-

Table 3

Mean adjusted values of ecosystem services for wetlands, forests, woodland, grassland, and cultivated areas of Iran (USD/hectare/year: 2021 price level).

Cultivated areas	Grassland	Woodland	Temperate forests	Tropical forests	Inland wetlands	Coastal wet- lands(mangr	oves)	Ecosystem services
442	0	7	3	522	5227	5823	Food	Provisioning
523	271	0	0	41,498	1676	9099	Water supply	Services
5	552	1	29	10,176	1458	3861	Raw materials	
0	0	0	0	14	52	0	Genetic sources	
0	0	1	0	3	0	0	medicinal resources	
0	0	0	0	0	0	0	Ornamental sources	
9	7	6	1381	268	30	1147	Air quality regulation	Regulating
9	63	78	417	570	130	1472	Climate regulation	Services
861	0	0	5	94	11,547	14,703	Disturbance regulation	
14	37	61	59	384	3153	1981	Regulation of water flows	
35	0	0	0	10	1771	3536	Waste treatment	
150	0	0	5	523	0	3466	Erosion control	
30	0	0	101	37	0	4834	Maintain the fertility of the soil	
1299	0	0	0	760	0	0	Pollination	
539	0	0	0	12	0	0	Biological control	
0	0	0	0	16	1635	1437	Life cycles maintenance of Species migratory	Life Supporting Services
0	0	0	0	6	2971	5760	Conservation of Genetic diversity	
343	0	33	31	0	43	290	esthetic information	Cultural Service
2688	80	107	244	45,763	2306	3785	Recreation and tourism opportunities	
14	246	186	170	4	99	3372	Culture, art, and design	
0	0	0	0	0	1	0	Spiritual experiences	
0	128	186	128	0	104	1239	Information for cognitive development	
0	0	2	2094	2566	9967	1861	Bequest and existence values	
6960	1385	667	4666	103,224	42,171	67,665	The l value of ecosystem services per hectare in USD	

Sources: Mean adjusted (Wondie, 2018) of ecosystem services values are extracted from Ecosystem Services Valuation Database (ESVD) (Kyophilavong, 2011) and updated (The World Bank/Data, 2021) for 2021 (de Groot et al., 2020; Areppim information 2021; Figueroa and Pasten, 2012).



sity preservation service is of the highest value for coastal and inland wetlands among the life support services.

Among the types of cultural services, recreational and tourism opportunities service has the highest value for coastal wetlands, while those related to existence and bequest values are of the highest value for inland wetlands.

Fig. 2 manifests a comparison graph related to the values of various ecosystem services in the coastal and inland wetlands. The estimated total value of the coastal wetlands' provisioning, regulating, and life-support services are higher than that of the inland wetlands. However,

Fig. 2. Comparison of the mean values of the various ecosystem services separately for Iranian inland and coastal wetlands (USD/hectare/price levels in 2021).

the estimated total value of the cultural services of the inland wetlands is more than that of the coastal wetlands. In general, the coastal and inland wetlands contribute 62% and 38%, respectively, to all ecosystem services' total value (Fig. 3).

4. Discussion

Valuation of wetland services is an important issue for developing countries, among them Iran, where the livelihood of local communities is dependent on wetlands and using the goods and services they provide.

Table 4

Mean adjusted values of ecosystem services for coastal and inland wetlands of Iran (USD & Million IRR /hectare/year: 2021 price).

Inland wetlands (Million IRR)	Coastal wetlands (Million IRR)	Inland wetlands (\$US)	Coastal wet- lands(mangroves)(\$US)		Ecosystem Services types
1202	1339	5227	5823	Food	Provisioning Services
386	2093	1676	9099	Water supply	U
335	888	1458	3861	Raw materials	
12	0	52	0	Genetic sources	
0	0	0	0	medicinal resources	
0	0	0	0	Ornamental sources	
•	0	8413	18,783	Sum	
1935	4320	0110	10,700	buin	
7	264	30	1147	Air quality regulation	Regulating Services
30	339	130	1472	Climate regulation	
2656	3382	11,547	14,703	Disturbance regulation	
725	456	3153	1981	Regulation of water	
, 20	100	0100	1701	flows	
407	813	1771	3536	Waste treatment	
0	797	0	3466	Erosion Control	
0	1112	0	4834	Maintain the fertility of	
0	1112	0	4834	the soil	
0	0	0	0	Pollination	
0					
0	0	0	0	Biological control Sum	
3825	7163	16,631	31,139		
376	330	1635	1437	Life cycles maintenance of	Life Supporting Service
683	1325	2971	5760	Species migratory Conservation of Genetic diversity	
1059	1655	4606	7197	Sum	
10	67	43	290	esthetic information	Cultural Services
530	871	2306	3785	Recreation and tourism opportunities	
23	776	99	3372	Culture, art, and design	
0/2	0	1	0	Spiritual experiences	
24	285	104	1239	Information for cognitive	
	203	101	1007	development	
2292	428	9967	1861	Bequest and existence values	
				Sum	
2879	2427	12,520	10,547	Sum	
9698	15,565	42,171	67,665	The value of ecosystem services per hectare in USD / Million IRR	

Sources: Mean adjusted of ecosystem services values are derived from Ecosystem Services Valuation Database (ESVD) and updated for 2021 (de Groot et al., 2020; Areppim information 2021; Figueroa and Pasten, 2012).

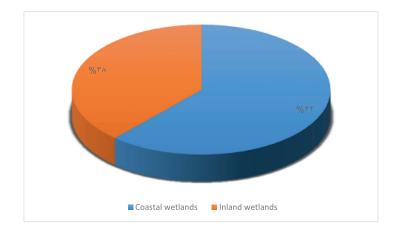


Fig. 3. Comparison of the mean shares of the ecosystem services separately for Iranian coastal and inland wetlands.

This is because it helps communities to appreciate the importance of ecosystem service values and encourages them to protect these services through sustainable use. Iran has a variety of wetlands that cover important areas of the country and, through ecosystem functions, provide a diverse range of benefits for the country's population and at a wider level in the region. Due to insufficient awareness of policy-makers, planners, and other stakeholders about the value of the benefits provided by wetlands, many of these vital and valuable resources are at risk of degradation and conversion to other land uses. The results of this study will be an important tool for policy-makers and stakeholders during the development of management programs for wetland sustainability. The extent of degradation and lost value of ecosystem services can be quantified and compared with each other. Therefore, it is possible to determine the maximum and minimum damage to various ecosystem services due to development activities. For the economic evaluation of wetlands, an ecosystem services approach is suggested. One of the most commonly used methods for estimating the extent of damage to ecosystems is monitoring changes in ecosystem services in specific periods. It will thus become possible to estimate the damages by comparing the changes that have occurred in each ecosystem in the different periods. When changes occur due to the implementation of development projects, monitoring these changes before and after implementing the project is necessary. In some cases, the possible damage is only estimated before the project is implemented. This is often done to include the "damage to the ecosystem services" in the process of cost-benefit analysis and to make the optimal decision regarding the implementation, non-implementation, or selection of the alternative option.

Conclusion

Valuation helps local communities design compensatory tasks such as payment for ecosystem services and sustainable utilization of wetland resources. On the other hand, in developing countries, economic valuation facilitates the transition to ecosystem-based management for the high priority of management measures (Torres and Hanley, 2016). It is suggested that the ecosystem services approach be used for the economic valuation of wetlands, and the values must be estimated for a reasonable period (5 to10 year period). Since the livelihoods of the local communities depend on the wetland, it is necessary to take stakeholders and beneficiaries of the wetland into consideration in studies on the valuation of wetlands. The spatial and temporal boundaries of wetland ecosystems should be defined properly. Using and localizing the existing economic values of the wetlands using ESVD (Ecosystem Services Valuation Database) and considering the ecological conditions of Iran, we can use this database to adjust the minimum value for the annual period in this country. Finally, the extent of degradation and lost values of all the ecosystem services can be quantitatively estimated in the Iranian Rial (IRR) and compared. Consequently, it becomes possible to determine the most and least extensive damage to various ecosystem services by development activities. This study shows that the sum of the "means" of the adjusted ecosystem service values per hectare for the Iranian coastal mangrove and inland wetland ecosystems is estimated to be 67,665 USD and 42,171 USD (15,565 and 9698 million IRR), respectively. Economic valuation helps to identify the financial mechanism through the various ES provided by the site. Financial mechanisms may include creating schemes, such as payment for ecosystem services, whereby a stakeholder or beneficiary helps in the management of a wetland ecosystem in order to ensure that the benefits will be perpetuated in the future (RRC-EA 2020). According to the high importance of ecosystem goods and services of wetlands, sustainable financial resources for wetlands need to be expanded and developed (Baral et al., 2016). It is recommended to use the economic tools approach and apply corrective taxes to compensate for the environmental damages caused by development activities.

Declaration of interests

The authors declare that they have no known competing financial interests or personal relationships that could have appeared to influence the work reported in this paper.

References

- Areppim Information, 2021. (areppim: Information, Pure and Simple) Available from http://stats.areppim.com/calc/calcusdlrxdeflator.php.
- Baral, S., Basnyat, B., Khanal, R., Gauli, K., 2016. Total economic valuation of wetland ecosystem services: an evidence from Jagadishpur Ramsar Site. Nepal. Sci. World J., e2605609 doi:10.1155/2016/2605609.
- Barbier, E.B., 2013. Valuing ecosystem services for coastal wetland protection and restoration: progress and challenges. Resources 2, 213–223. doi:10.3390/resources2030213.
- Barbier, E.B., 2019. The Value of Coastal Wetland Ecosystem Services. Coastal. Wetlands, pp. 947–964. doi:10.1016/B978-0-444-63893-9.00027-7.
- Briones-Hidrovo, A., Uche, J., Martínez-Gracia, A., 2020. Determining the net environmental performance of hydropower: a new methodological approach by combining life cycle and ecosystem services assessment. J. Sci. Total Environ. 712, 136369. doi:10.1016/j.scitotenv.2019.136369.
- CBI, 2021. Economic Indicators. Central Bank of the Islamic Republic of Iran Available from www.cbi.ir. (In Persian).
- Chaikumbung, M., Doucouliagos, H., Scarborough, H., 2016. The economic value of wetlands in developing countries: a meta-regression analysis. Ecolog. Econom. 124, 164– 174. doi:10.1016/j.ecolecon.2016.01.022.
- Costanza, R., De Groot, R., Sutton, P., van der Ploeg, S., Anderson, S.J., Kubiszewski, I., Farber, S., Turner, R.K., 2014. Changes in the global value of ecosystem services. Glob. Environ. Change 26, 152–158. doi:10.1016/j.gloenvcha.2014.04.002.
- de Groot, R., Brander, L., Solomonides, S., 2020. Ecosystem Services Valuation Database (ESVD), Update of Global Ecosystem Service Valuation Data Available from https://www.es-partnership.org/esvd/.
- De Groot, R., Brander, L., van der Ploeg, S., Costanza, R., Bernard, F., Braat, L., Christie, M., Crossman, N., Ghermandi, A., Hein, L., Hussain, S., Kumar, P., McVittie, A., Portela, R., Rodriguez, L.C., ten Brink, P., van Beukering, P., 2012. Global estimates of the value of ecosystems and their services in monetary units. J. Ecosyst. Serv. 1 (1), 50– 61. doi:10.1016/j.ecoser.2012.07.005, De Groot, R., Brander, L., Van Der Ploeg, S., Costanza, R., Bernard, F., Braat, L., Christie, M., Crossman, N., Ghermandi, A., Hein, L. and Hussain, S., 2012. Global estimates of the value of ecosystems and their services in monetary units. *Ecosystem services*, 1(1), pp.50-61.
- Demirbugan, A., 2019. Changes in ecosystem service benefit in Soma lignite region of Turkey. Resour. Policy 64, 101522. doi:10.1016/j.resourpol.2019.101522.
- DoE, 2013. Economic Valuation of Tooran National Park, Protected Area and Wildlife Refuge. Department of the Environment (In Persian).
- Environmental Management Division, 2019. Conceptual Framework for the Methodology and Tool of Wetland Ecosystem Functions, Assets and Services Assessment and Management (WEFASAM) and Assessment of Potential Indicators (including Wetland Biodiversity Indicator Assessment; WBIA) A Working Document.
- Figueroa E., Pasten R., Improving benefit transfer for wetland valuation: income adjustment and economic values of ecosystem goods and services. 2012.
- Forest Europe growing life, 2021. (Ministerial Conference on the Protection of Forests in Europe) Available from https://foresteurope.org.
- GEF International Waters: Learning Exchange and Resources Network (IW:LEARN, 2748), 2019. GEF Guidance documents to economic valuation of ecosystem services in IW projects. pp. 492.
- Gómez-Baggethun, E., Tudor, M., Doroftei, M., Covaliov, S., Nästase, A., Onără, D.F., Mierlä, M., Marinov, M., Doroșencu, A.C., Lupu, G., Teodorof, L., Tudor, I.M., Köhler, B., Museth, J., Aronsen, E., Johnsen, S.I., Ibram, O., Marin, E., Crăciun, A., Cioacă, E., 2019. Changes in ecosystem services from wetland loss and restoration: an ecosystem assessment of the Danube Delta (1960–2010). Ecosyst. Serv. 39, e100965. doi:10.1016/j.ecoser.2019.100965.
- Gunderson, L.H., Cosens, B., Garmestani, A.S., 2016. Adaptive governance of riverine and wetland ecosystem goods and services. J. Environ. Manage. 183, 353–360. doi:10.1016/j.jenvman.2016.05.024.
- IPRC, 2021. Islamic Parliament Research Center of the Islamic Republic of IRAN Available from https://rc.majlis.ir/en/content/about_islamic_parliament_research_center .
- Kyophilavong, P., 2011. Simple Manual for Estimating Economic Value of Wetland for Lao Policymakers https://info.undp.org/docs/pdc/Documents/LAO/00047641_ Manual%20for%20estimating%20economic%20value%20of%20wetland%20.doc.
- Langan, C., Farmer, J., Rivington, M., Novo, P., Smith, J.U., 2019. A wetland ecosystem service assessment tool; Development and application in a tropical peatland in Uganda. Ecol. Indic. 103, 434–445. doi:10.1016/j.ecolind.2019.04.019.
- Li, X., Yu, X., Hou, X., Liu, Y., Li, H., Zhou, Y., Xia S, S., Liu, Y., Duan, H., Wang, Y., Dou, Y., 2020. Valuation of wetland ecosystem services in national nature reserves in China's Coastal Zones. Sustainability 12 (8), e3131. doi:10.3390/su12083131.
- M.E. Assessment, 2005. Ecosystems and Human Well-Being, 5. Island press, United States of America.
- Mehvar, S., Filatova, T., Dastgheib, A., de Ruyter van Steveninck, E., Ranasinghe, R., 2018. Quantifying economic value of coastal ecosystem services: a review. J. Mar. Sci. Eng. 6 (1), 5. doi:10.3390/jmse6010005.
- Mercado-Garcia, D., Wyseure, G., Goethals, P., 2018. Freshwater ecosystem services in mining regions: modelling options for policy development support. Water 10 (4), 531. doi:10.3390/w10040531.

Merriman, J.C., Murata, N., 2016. Guide For Rapid Economic Valuation of Wetland Ecosystem Services. Bird Life International Tokyo, Japan.

- Msofe, N.K., Sheng, L., Li, Z., Lyimo, J., 2020. Impact of land use/cover change on ecosystem service values in the Kilombero Valley Floodplain, Southeastern Tanzania. Forests 11 (1), 109. doi:10.3390/f11010109.
- Mueller, H., Hamilton, D.P., Doole, G.J., 2016. Evaluating services and damage costs of degradation of a major lake ecosystem. Ecosyst. Serv. 22, 370–380. doi:10.1016/j.ecoser.2016.02.037.
- Nazari, M.R., 2020. Guidelines For the Economic Valuation of Basic Environmental Assets. Environmental Sciences Research Institute, Shahid Beheshti University.
- Pasupalati, N., Nath, M., Sharan, A., Narayanan, P., Bhatta, R., Ramachandran, R., Ramachandran, P., 2017. Economic valuation of wetland ecosystem goods and services. In: Wetland Science. Springer, New Delhi, pp. 259–284. doi:10.1007/978-81-322-3715-0_14.
- Paudal, D., 2009. Thesis for Master degree.
- Qian, C., Linfei, Z., 2012. Monetary value evaluation of Linghe River Estuarine Wetland Ecosystem service function. Energy Procedia 14, 211–216. doi:10.1016/j.egypro.2011.12.919.
- Qian, D., Yan, C., Xiu, L., Feng, K., 2018. The impact of mining changes on surrounding lands and ecosystem service value in the Southern Slope of Qilian Mountains. Ecol. Complex. 36, 138–148. doi:10.1016/j.ecocom.2018.08.002.
- RRC-EA, 2020. Rapid Assessment of Wetland Ecosystem Services: A Practitioner's Guide. Ramsar Regional Center-East Asia/Suncheon/Republic of Korea.
- Salehipour, F., Tavakoli, M., Salehi Veysi, M., December 17, 2015. Economic valuation: a tool to preserve and rehabilitate of wetlands. The First International and the Third National Conference of Environmental Health, Health, and Environment.
- Sannigrahi, S., Pilla, F., Zhang, Q., Chakraborti, S., Wang, Y., Basu, B., Basu, A.S., Joshi, P.K., Keesstra, S., Roy, P.S., Sutton, P.C., 2021. Examining the effects of green revolution led agricultural expansion on net ecosystem service values in India using multiple valuation approaches. J. Environ. Manage. 277, e111381. doi:10.1016/j.jenvman.2020.111381.
- Sarkheil, H., Rezaei, H.R., Rayegani, B., Khorramdin, S., Rahbari, S., 2021. Fuzzy dynamic system analysis of pollution accumulation in the Anzali wetland using empiricalnonlinear aspects of an economically-socio environmental interest conflict. Environ. Challeng. 2, e100025. doi:10.1016/j.envc.2021.100025.
- Serrano, J.G.E., 2012. Indicator system implementation for the mining industry. In: IAIA12 Conference Proceedings Energy Future. 2012; The Role of Impact Assessment, 32nd Annual Meeting of the International Association for Impact Assessment.

- Souza, R., Magalhães, G., Lutti, N., Armelin, R., 2014. Corporate Guidelines for the Economic Valuation of Ecosystem Services. FGV-Getulio Vargas Foundation, p. 87.
- Stelk, M.J., Christie, J., 2014. Ecosystem Service valuation For Wetland Restoration: What it is, How to Do it, and Best Practice Recommendations. Windham (ME): Association of State Wetland Managers.
- ten Brink, P., Badura, T., Bassi, S., Gantioler, S., Kettunen, M., Rayment, M., Pieterse, M., Daly, E., Gerdes, H., Lago, M., Lang, S., 2011. Estimating the Overall Economic Value of the Benefits Provided by the Natura 2000 Network. Institute for European Environmental Policy/GHK/Ecologic Report no. Final Report to the European Commission, DG Environment on Contract ENV. B, 2.
- Thapa, S., Wang, L., Koirala, A., Shrestha, S., Bhattarai, S., Aye, W.N., 2020. Valuation of ecosystem services from an important Wetland of Nepal: a study from Begnas Watershed System. Wetlands 40, 1071–1083. doi:10.1007/s13157-020-01303-7.
- The World Bank/Data, 2021. Economy & Growth Indicators Available from Data worldbank.org/indicator.
- Torres, C., Hanley, N., 2016. Economic Valuation of Coastal and Marine Ecosystem Services in the 21st century: an Overview from a Management Perspective. University of St. Andrews, Saint Andrews, p. 75.
- Van der Ploeg, S., De Groot, R.S., Wang, Y., 2010. The TEEB Valuation Database: Ooverview of Structure, Data and Results. Final Report. Foundation for Sustainable Development, Wageningen, the Netherlands https://www.es-partnership.org/wp-content/uploads/2016/06/ESVD.-TEEB _Database_Report.pdf.
- Wondie, A., 2018. Ecological conditions and ecosystem services of wetlands in the Lake Tana Area, Ethiopia. Ecohydrol. Hydrobiol. 18 (2), 231–244. doi:10.1016/j.ecohyd.2018.02.002.
- Xiao, W., Fu, Y., Wang, T., Lv, X., 2018. Effects of land use transitions due to underground coal mining on ecosystem services in high groundwater table areas: a case study in the Yanzhou coalfield. Land Use Policy 71, 213–221. doi:10.1016/j.landusepol.2017.11.059.
- Zarandian, A., 2015. Ecological-Economic Evaluation of Ecosystem Services and Its Application in Land Use Spatial Planning, Case Study. Faculty of the Environment, University of Tehran, p. 270.
- Zhou, J., Wu, J., Gong, Y., 2020. Valuing wetland ecosystem services based on benefit transfer: a meta-analysis of China wetland studies. J. Clean. Prod. 276, e122988. doi:10.1016/j.jclepro.2020.122988.